

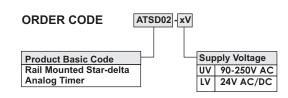
Read this document carefully before using this device. The guarantee will be expired by device demages if you don't attend to the directions in user manual. Also we don't accept any compensations for personal injury, material damage or capital disadvantages.

ENDA ATSD02 Rail Mounted Star-Delta Analog Timer.

Thank you for choosing ENDA ATSD02 Rail mounted star-delta analog timer.



- * Separate contacts for star and delta connections (OUT1 OUT2).
- * Star connection to remain active time can be adjusted.
- * Star-delta switching time can be adjusted.
- * 6 Different timing unit for star connection (S, 10S, M, 10M, H, 10H).
- * Rail Mounted.
- * Screw-terminal connection.
- * CE marked according to European Norms.







Technical Specifications

rediffical opeometrical	
ENVIRONMENTAL CONDITIONS	
Ambient/storage temperature	0 +50°C/-25 +70°C (With no condensation and icing).
Max. relative humidity	Max. humidity 80% for temperatures up to 31°C decreasing linearly to 50% relative humidity at 40°C.
Rated pollution degree	IP20, According to EN 60529
Height	Max. 2000m
Do not use the device in locations subject to corrosive and flammable gasses.	
ELECTRICAL CHARACTERISTICS	
Supply voltage	90-250V AC 50/60Hz; 24V AC/DC 50/60Hz
Power consumption	Max. 10VA
Connection	Screw-terminal connection.
Scale	For Star connection 0-1. For OFF delay time 0, 20, 100, 200, 400, 500 milliseconds.
Reset time	Max. 0.04 seconds.

Accuracy

Depending on the effect of voltage: max %0.2
Depending on the set value settings:max %4.5
Depending on the effect of temperature :max %1

EMC

EN 61326-1: 2012

Safety requirements EN 61010-1: 2010 (pollution degree 2, overvoltage category II)

insulation test voltage 3kV AC min. 1 minute, 4,2kV DC min. 1 minute.

OUTPUTS

Control outputs (OUT1/OUT2)

Life expectancy for relays

Control output state

CONTROL

Relay: 250V AC, 10A (for resistive load), NO+NC

Without load 10.000.000 operation; 250V AC, 10A resistive load 50.000 operation.

OUT1 LED lights up when OUT1 relay is turned on, OUT2 LED lights up when OUT2 relay is turned on.

OUT1 and OUT2 LEDs blinks during OFF time.

Timing function

Y TIME: ON time duration for OUT1 Relay. OFF TIME: OFF time duration for OUT1 and OUT2 relays.

Can be adjusted on device.

For Y TIME Second, 10 seconds, minute, 10 minutes, hours, 10 hours can be selected on device.

HOUSING

 Mounting
 Rail mounted (EN 60715, Th35)

 Dimensions
 W18xH90xD66mm

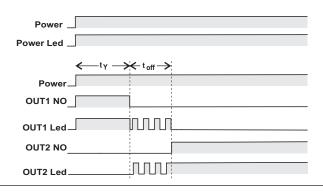
 Weight
 Approx. 90g (after packaging)

 Enclosure material
 Self extinguishing plastics.

While cleaning the device, solvents (thinner, benzine, acid etc.) or corrosive materials must not be used.

OUTPUT CONTROL

ATSD02 - xV

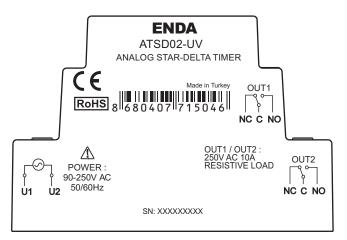




TY=Y RANGE x Y TIME



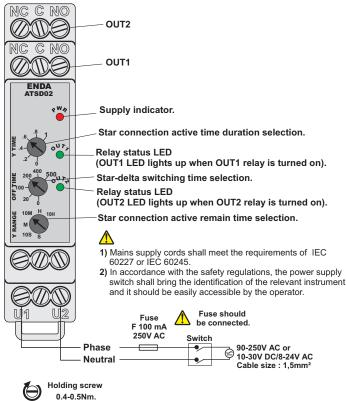
CONNECTION DIAGRAM





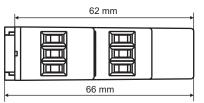
ENDA ATSD02 Series timers are rail mounted devices. Make sure that the device is used only for intended purpose. The shielding must be grounded on the instrument side. During an installation, all of the cables that are connected to the device

must be free of energy. The device must be protected against inadmissible humidity, vibrations, severe soiling and make sure that the operation temperature is not exceeded. All input and output lines that are not connected to the supply network must be laid out as shielded and twisted cables. These cables should not be close to the power cables or components. The installation and electrical connections must be carried on by a qualified staff and must be according to the relevant locally applicable regulations.



DIMENSIONS

D ENDA ATSD02-UV ANALOG STAR-DELTATI 90 mm 45 mm NC C OUT2



ENDA ATSD02

18,5 mm

MONTAGE

