

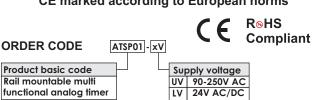
Read this document carefully before using this device. The guarantee will be expired by device demages if you don't attend to the directions in user manual. Also we don't accept any compensations for personal injury, material damage or capital disadvantages.

ENDA ATSP01 Rail Mountable Multi Functional Analog Timer

Thank you for choosing ENDA ATSP01 rail mountable multi functional analog timer.



- * Start by supply voltage
- * Contact output (OUT) for the timing function
- * 6 different timing mode (A,B,C,D,E,F)
- * 6 different timing unit (S, 10S, M, 10M, H, 10H)
- * Rail mountable
- * Screw-terminal connection
- * CE marked according to European norms

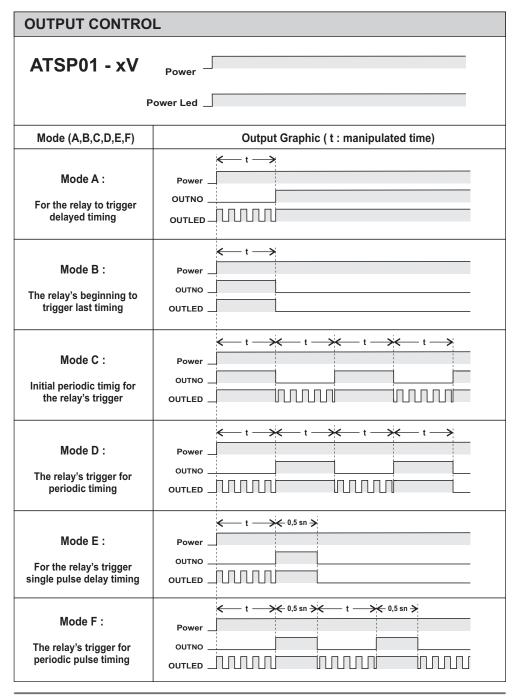


Technical Specifications

ENVIRONMENTAL CONDITIONS		
Ambient/storage temperature	0 +50°C/-25 +70°C (in the environment icing and condensation should not be.)	
Max. relative humidity	80%, up to 31°C decreasing linearly 50% at 40°C	
Rated pollution degree	IP20, According to EN 60529	
Height	Max. 2000m	
Do not use the device in locations subject to corrosive and flammable gasses.		

ELECTRICAL CHARACTERISTICS		
Supply voltage	90-250V AC +%10 -%20, 50/60Hz or 24V AC ±%10, 50/60Hz or 24V DC ±%10	
Power consumption	Max. 10VA	
Connection	Screw-terminal connection.	
Scale	0-1	
Reset time	For ATSP01-UV max. 0.3 seconds, for ATSP01-LV max. 0.01 seconds.	
Accuracy	Depending on the effect of voltage: max %0.2	
	Depending on the set value settings:max %4.5	
	Depending on the effect of temperature :max %1	
EMC	EN 61326-1: 2006	
Safety requirements	EN 61010-1: 2010 (pollution degree 2, overvoltage category II)	
Insulation test voltage	3kV AC min. 1 minute, 4,2kV DC min. 1 minute.	


OUTPUTS		
Control outputs (OUT)	Relay: 250V AC, 8A (for resistive load), NO+NC	
Life expectancy for relay	Without load 30.000.000 operation; 250V AC, 8A resistive load 100.000 operation.	
Control output state	When control output is energized OUT LED becomes on.While the timer running flash.	
CONTROL		
Timing function	A, B, C, D, E, F Modes (Can be selected from the device.)	
Timing unit	Second, 10second, minute, 10minute, hour, 10hour (Can be selected from the device.)	
HOUSING		
Mounting	Rail mountable (EN 60715, Th35)	
Dimensions	W18xH84xD62mm	
Weight	Approx. 90g (after packaging)	
Enclosure material	Kendi kendine sönen plastikler kullanılmıştır.	
While cleaning the device, solvents (thinner, benzine, acid etc.) or corrosive materials must not be used.		

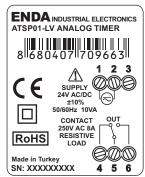






CONNECTION DIAGRAM





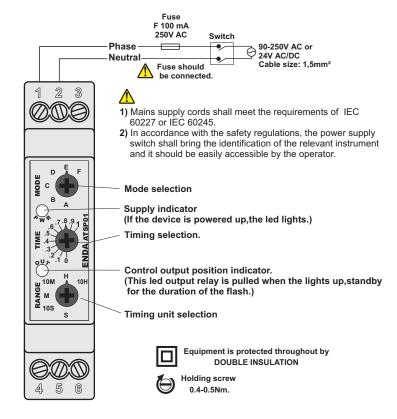


ENDA ATPS01 Series timers are rail mountable devices. Make sure that the device is used only for intended purpose. The shielding must be grounded on the instrument side. During an installation, all of the cables that are connected to the device must be free of energy. The device must be protected against

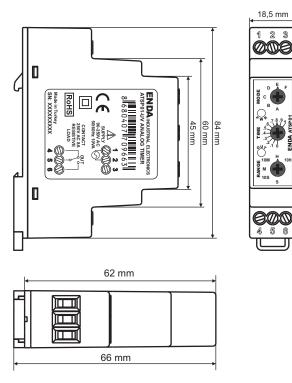
inadmissible humidity, vibrations, severe soiling and make sure that the operation temperature is not exceeded. All input and output lines that are not connected to the supply network must be laid out as shielded and twisted cables. These cables should not be close to the power cables or components. The installation and electrical connections must be carried on by a qualified staff and must be according to the relevant locally applicable regulations.



Logic output of the instrument is not electrically insulated from the internal circuits. Therefore, when using a grounding thermocouple, do not connect the logic output terminals to the ground.



DIMENSIONS



MONTAGE

